

The Confetti Kids Activity Guide



Meet the Confetti Kids—five neighborhood friends from different backgrounds who like to play and have fun together in the city. Use the activities in this guide to follow the Confetti Kids as they explore their neighborhood with their imaginations!



Dear Parents, Educators, and Guardians,

Thank you for helping your child dive into this book with us. We believe in the power of books to transport readers to other worlds, expand their horizons, and help them discover cultures and experiences that may differ from their own.

We also believe that books should inspire young readers to imagine a diverse world that includes them, a world in which they can see themselves as the heroes of their own stories.

These are our hopes for all our readers. So come on. Dive into reading and explore the world with us!

From,


Your friends at Lee & Low



For more educational ideas and resources, visit www.leeandlow.com/educators.




Describe Lily's character using evidence from the text. What is Lily like? What does she say, do, think, or feel that makes you think this?





Describe Pablo's character using evidence from the text. What is Pablo like? What does he say, do, think, or feel that makes you think this?






Describe Henry's character using evidence from the text. What is Henry like? What does he say, do, think, or feel that makes you think this?

Trait:	Trait:
Evidence:	Evidence:
Trait:	Trait:
Evidence:	Evidence:



Describe Padma's character using evidence from the text. What is Padma like? What does she say, do, think, or feel that makes you think this?





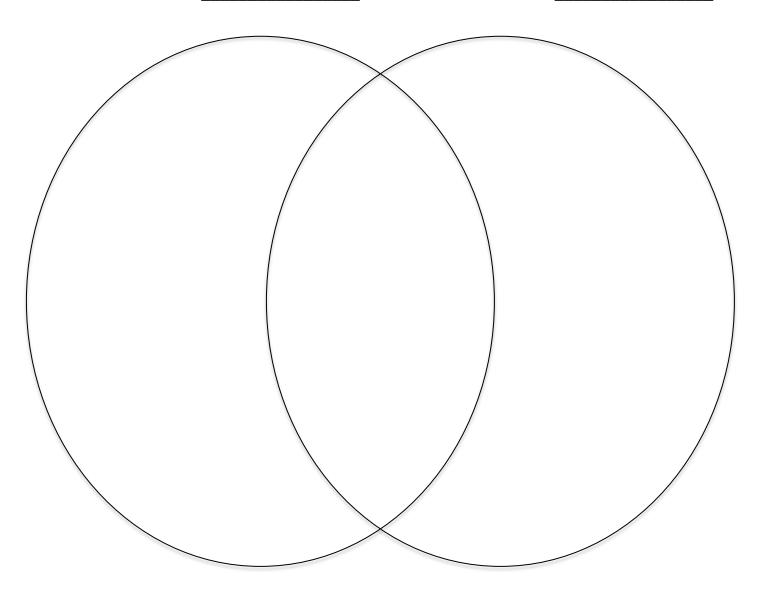
Describe Mei's character using evidence from the text. What is Mei like? What does she say, do, think, or feel that makes you think this?

Trait:	Trait:
Evidence:	Evidence:
Trait:	Trait:
Evidence:	Evidence:



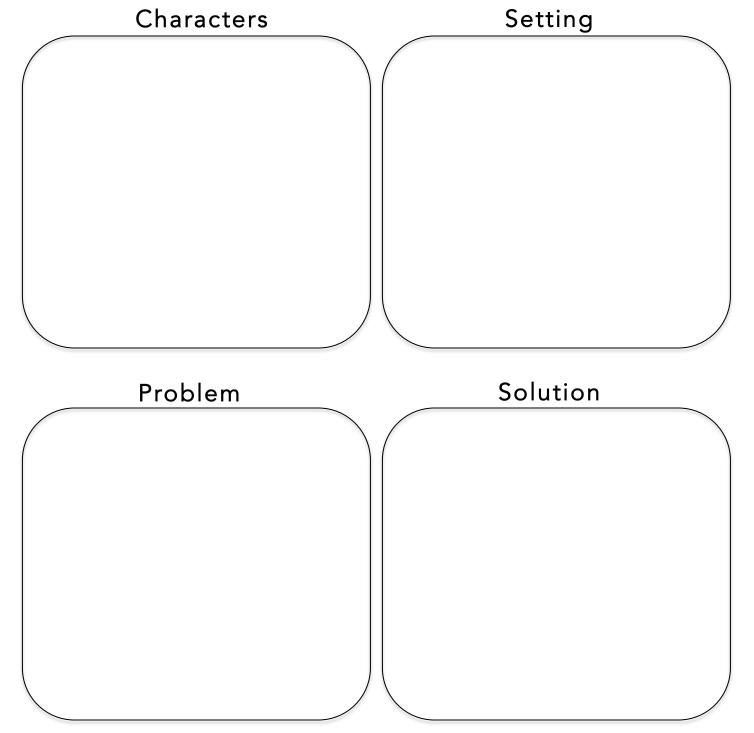
Compare and contrast two Confetti Kids characters in this Venn Diagram. Use the information you gathered about their character traits. What makes each character special? How are the characters similar? How are they different?

Character's Name Character's Name





Use this story map graphic organizer to outline the events in the story.



Illustrations copyright © 2016 by Shirley Ng-Benitez •Activity Guide copyright © 2016 by Lee & Low Books Permission is granted to share and adapt for personal and educational use.



Summarize or retell the story in 3 to 5 complete sentences. What happened in the **beginning**, **middle**, and **end** of the story?

Middle:	eginning:
Middle:	
Middle:	
End:	Middle:
End:	
	na:



Roll a Sight Word!

Roll a die and find the matching picture of the die below. Then **read** the sight word, **say** the sight word, and **write** the sight word in the column below the word.













home	said	play	saw	want	friend



walk

make

like

people

Say and write 6 different sight words from this sight-word bank.

could

	down our there outside two	were they made inside some	under went his it's into	too got her want here	bring tell saw everyone can	don't again here into book	going away ran game sometimes
	1				4		
4	2				5		
	3				6		
ļ	Use 3 of the	sight word	ls above in '	1 to 3 com	nplete sentenc	ces.	
	1.						



look

read

Bonus Activity: Listen & Find! A caller reads a sight word from the word bank. Find and highlight the matching sight word.



The Confetti Kids love to play! Write a letter to one of the Confetti Kids about your favorite game. How do you play the game? Why do you like the game?

	Date:	
Dear		
	/	
W110		
	Erom	
	From,	



r, Pablo, Henry, Padma, and Mei are best friends. Who is your ke at makes her or him special to you? What do you like to do to	
aw a picture of you and your best friend below.	



There is lots to see and do in Lily, Pablo, Henry, Padma, and Mei's neighborhood in New York City. Make a map of your neighborhood in the space below. Draw and label your home and some of your favorite nearby places.

